Revised FWCA Survey

Sunday, September 22, 2019

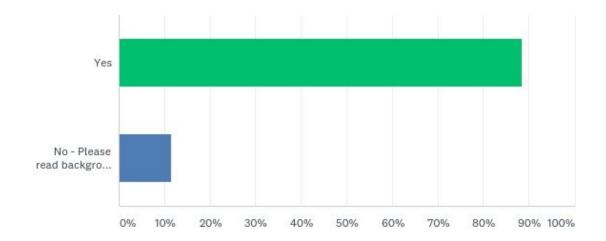
26

Total Responses – Montana, Wyoming, Indiana, North Carolina, Florida, Tennessee, Illinois, Arizona, Alaska, California, Idaho, Missouri, Mississippi, Vermont, Texas, Colorado, Nevada, Virginia, Maryland, Utah, North Dakota, Delaware, West Virginia, Iowa, Michigan, and Arkansas

Date Created: Friday, August 23, 2019

Complete Responses: 26

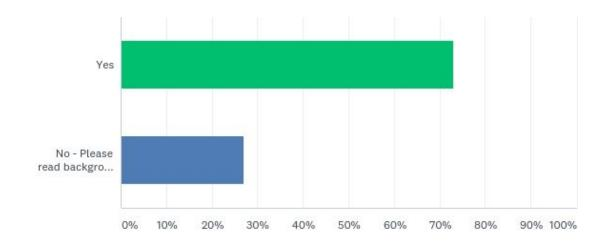
Q2: Are you or others in your agency familiar with the Fish and Wildlife Coordination Act?



Q2: Are you or others in your agency familiar with the Fish and Wildlife Coordination Act?

| ANSWER CHOICES | RESPONS | ES |
|---|---------|----|
| Yes | 88.46% | 23 |
| No - Please read background information in the originating e-mail | 11.54% | 3 |
| TOTAL | | 26 |

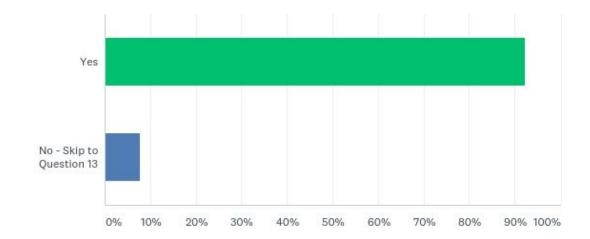
Q3: Are you or others in your agency familiar with the historical relationship between the Fish and Wildlife Coordination Act and NEPA?



Q3: Are you or others in your agency familiar with the historical relationship between the Fish and Wildlife Coordination Act and NEPA?

| ANSWER CHOICES | RESPONS | ES |
|---|---------|----|
| Yes | 73.08% | 19 |
| No - Please read background information in the originating e-mail | 26.92% | 7 |
| TOTAL | | 26 |

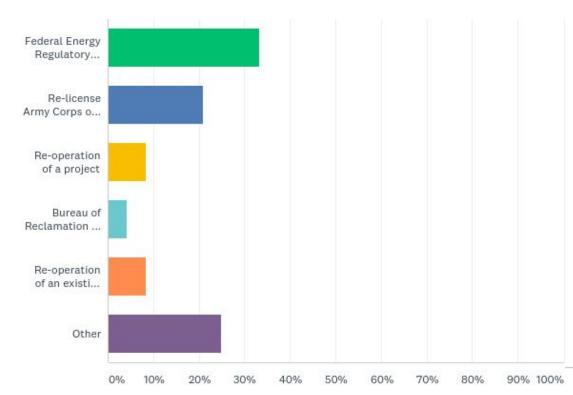
wildlife resources was affected by the project as described in the background information?



rederal incensing process where a waterbody that supports hish and wildlife resources was affected by the project as described in the background information?

| RESPONSES | |
|-----------|--------|
| 92.31% | 24 |
| 7.69% | 2 |
| | 26 |
| | 92.31% |

waterbody that supports fish and wildlife resources was affected. Please name that project for follow up.

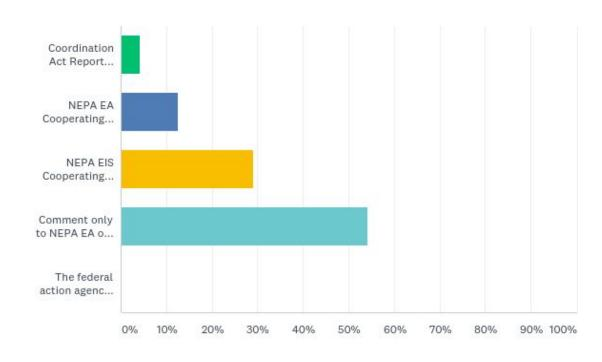




waterbody that supports fish and wildlife resources was affected. Please name that project for follow up.

| ANSWER CHOICES | RESPON | SES |
|---|--------|-----|
| Federal Energy Regulatory Commission Hydropower License | 33.33% | 8 |
| Re-license Army Corps of Engineers dam, levee, or other water development project | 20.83% | 5 |
| Re-operation of a project | 8.33% | 2 |
| Bureau of Reclamation dam construction, water development | 4.17% | 1 |
| Re-operation of an existing project. | 8.33% | 2 |
| Other | 25.00% | 6 |
| TOTAL | | 24 |

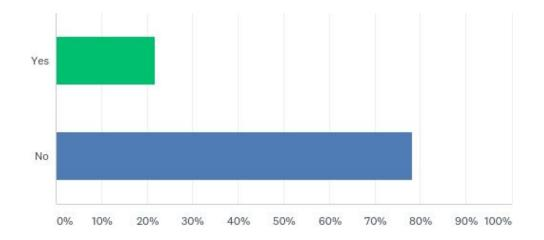
agency under NEPA or FWCA as appropriate for your most recent example.



agency under NEPA or FWCA as appropriate for your most recent example.

| ANSWER CHOICES | RESPONSES | |
|---|-----------|----|
| Coordination Act Report under FWCA | 4.17% | 1 |
| NEPA EA Cooperating Agency | 12.50% | 3 |
| NEPA EIS Cooperating Agency | 29.17% | 7 |
| Comment only to NEPA EA or EIS | 54.17% | 13 |
| The federal action agency didn't consult my state agency. | 0.00% | 0 |
| TOTAL | | 24 |

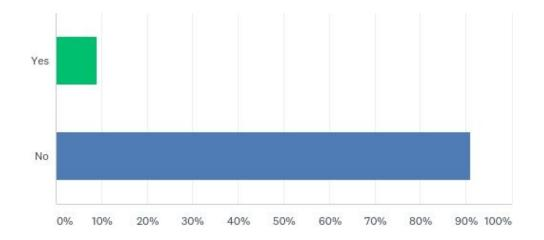
Q8: Was FWCA consultation undertaken and a substantiating report submitted by your agency and USFWS?



Q8: Was FWCA consultation undertaken and a substantiating report submitted by your agency and USFWS?

| ANSWER CHOICES | RESPONSES | |
|----------------|-----------|----|
| Yes | 21.74% | 5 |
| No | 78.26% | 18 |
| TOTAL | | 23 |

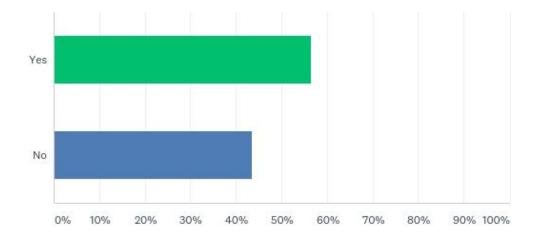
Q9: Did the action agency provide a transfer of funding to the federal consultation agency and/or the state to implement FWCA consultation?



Q9: Did the action agency provide a transfer of funding to the federal consultation agency and/or the state to implement FWCA consultation?

| ANSWER CHOICES | RESPONSES | |
|----------------|-----------|----|
| Yes | 9.09% | 2 |
| No | 90.91% | 20 |
| TOTAL | | 22 |

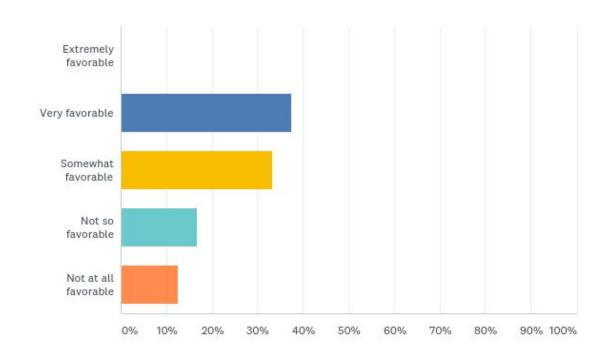
Q10: Was state input to the coordination process given "equal consideration" with other features of the water development project?



Q10: Was state input to the coordination process given "equal consideration" with other features of the water development project?

| ANSWER CHOICES | RESPONSES | |
|----------------|-----------|----|
| Yes | 56.52% | 13 |
| No | 43.48% | 10 |
| TOTAL | | 23 |

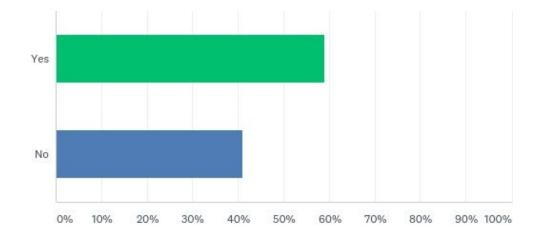
Q11: How would you describe your overall opinion of your interactions with federal agencies on FWCA in your State?



Q11: How would you describe your overall opinion of your interactions with federal agencies on FWCA in your State?

| ANSWER CHOICES | RESPONSES | |
|----------------------|-----------|----|
| Extremely favorable | 0.00% | 0 |
| Very favorable | 37.50% | 9 |
| Somewhat favorable | 33.33% | 8 |
| Not so favorable | 16.67% | 4 |
| Not at all favorable | 12.50% | 3 |
| TOTAL | | 24 |

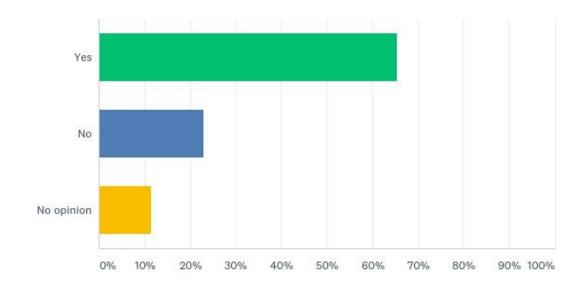
addressed and mitigated through a FWCA consultation in addition to NEPA, if FWCA was not followed?



Q12. Do you leer lish and whome impacts could have been better addressed and mitigated through a FWCA consultation in addition to NEPA, if FWCA was not followed?

| RESPONSES | | |
|-----------|--------|--|
| 59.09% | 13 | |
| 40.91% | 9 | |
| | 22 | |
| | 59.09% | |

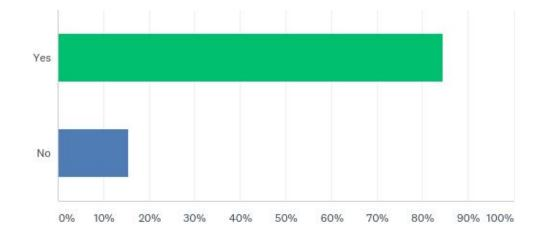
achieve the intent of the Act and clarify the responsibility of federal agencies under NEPA and the FWCA?



achieve the intent of the Act and clarify the responsibility of federal agencies under NEPA and the FWCA?

| ANSWER CHOICES | RESPONSES | |
|----------------|-----------|----|
| Yes | 65.38% | 17 |
| No | 23.08% | 6 |
| No opinion | 11.54% | 3 |
| TOTAL | | 26 |

and the model of cooperative federalism for fish and wildlife management?



Q14. Is your agency interested in learning more about the FWCA, NEPA, and the model of cooperative federalism for fish and wildlife management?

| ANSWER CHOICES | RESPONSES | | |
|----------------|-----------|----|--|
| Yes | 84.62% | 22 | |
| No | 15.38% | 4 | |
| TOTAL | | 26 | |