STATE OF THE SCIENCE ON WILDLIFE DISEASE AND LEAD HUNTING AMMUNITION: A BRIEF OVERVIEW

Jonathan Mawdsley, AFWA

Pb
Lead
207.2



AFWA LEAD AND FISH AND WILDLIFE HEALTH WORKING GROUP

- Sponsored by AFWA Fish and Wildlife Health Committee
- Chaired by state Director (formerly Greg Sheehan, UT)
- "Big Tent" all perspectives welcome
- Information sharing and discussion
- Wide diversity of perspectives/interests present:
 - State Agencies
 - Federal Agencies
 - Scientists/Researchers
 - Industry
 - Sportsmen's Groups
 - Environmental Groups
 - Animal Welfare/Animal Rights Groups



AFWA'S LEAD SCIENCE REVIEW

- Commissioned by Director Greg Sheehan and the AFWA Lead and Fish and Wildlife Health Working Group in 2014
- Large body of scientific literature on lead and the effects of lead on individual wildlife species
- Concerns expressed by some working group members about the quality of some of the science and the possible biases of some of the scientists
- Also an interest in moving beyond accounts of individual poisoning events to understanding population-level effects




Source: USFWS

Purpose: To identify high-quality peer-reviewed scientific research regarding lead and its effects on fish and wildlife populations

SCIENCE REVIEW PROCESS

- Invited working group members to submit examples of highquality scientific studies
- Sent invitations to AFWA Fish and Wildlife Health Committee, state agency directors, and AFWA members requesting examples of high-quality scientific studies
- Engaged The Wildlife Society, American Fisheries Society, and USGS (Coop Units, National Wildlife Health Center)
- Solicitation of examples of scientific studies
 - Peer review and critique of draft lists









SCIENCE REVIEW RESULTS

- Compiled short list of high-quality scientific research studies
 - Major review documents (e.g. TWS/AFS review) as well as major review/synthesis papers
 - Frequently cited studies
 - Studies published in major scientific journals
 - Diversity of taxa
 - Studies that link to more comprehensive databases
- List now posted on AFWA website
 - Google "AFWA Lead Working Group" and click on "Perspectives" item
- Dealing with controversies
 - Lead isotope controversy
 - Present widely-cited studies with differing perspectives



BASIC INFORMATION ABOUT LEAD

- Heavy metal, denser than most other common materials
- Highest atomic number of any stable element
- Ductile, malleable, low melting point
- Highly resistant to corrosion relative inertness to oxidation
- Relatively abundant, easily mined low cost
- Commonly associated with silver
- Worked by humans since ~3,000 BCE
- Toxic to humans, vertebrate animals
- Documented instances of lead poisoning in humans dating back at least to Roman times

82

Pb Lead 207.2

HUMAN USES OF LEAD

- Cosmetics
- Weights
- Fishing Gear
- Ammunition
- Glazes, glasses, enamels
- Currency
- Plumbing
- Roofing
- Waterproofing
- Lining coffins
- Paint
- Printing
- Soundproofing
- Batteries
- Gasoline additive And many more!



Queen Elizabeth I



Ancient Roman Lead Pipes, Chester



Ancient Greek lead sling bullets with a winged thunderbolt molded on one side and the inscription "AEEAI" ("take that" or "catch") on the other side (Source: Wikipedia)

LEAD AND HUMAN HEALTH

"Water conducted through earthen pipes is more wholesome than that through lead; indeed that conveyed in lead must be injurious..." Vitruvius (Roman), 1st Century BCE

No confirmed biological role

- Lead salts efficiently absorbed by body
- Enters bloodstream and interferes with enzymes, minerals (Ca, Fe, Zn)
- Affects most organs in body
- Mimics Ca and can cross blood-brain barrier
- Degrades myelin sheath of neurons, decreases number of neurons, interferes with neurotransmitters, decreases neuronal growth

Lead poisoning symptoms/ effects in humans include:

- Nephropathy/Kidney Damage
- Muscle/joint weakness
- Blood pressure increases
- Anemia
- Reduced fertility in males
- In children, lead interferes with:
 - Synapse formation in the cerebral cortex
 - Neurochemical development
 - Organization of ion channels

LEAD AND WILDLIFE HEALTH

- Elemental lead not as easily released into environment as lead salts
- Environmental lead contamination can lead to wildlife mortality (e.g. pigeons, peregrine falcon example)
- Main route for wildlife poisoning is through ingestion:
 - Waterfowl ingestion of spent lead pellets
 - Loon ingestion of lead fishing tackle
 - Dove, upland game bird ingestion of spent lead pellets
 - Scavengers (condors, vultures, eagles) ingesting lead from spent hunting ammunition in carcasses



Source: USFWS

LEAD POISONING IN BIRDS

Physiological Effects

- Nervous system damage
- Wasting of internal organs
- Loss of fat
- Muscle wasting, esp. flight muscles
- Swelling/edema
- Lesions, esp. to breast

Field Signs

- Reluctance/inability to fly
- Erratic flight, poor landings
- Unsteady gait
- Emaciation
- Crooked/bent neck
- Change in calls
- Changes in wing posture

POPULATION-LEVEL EFFECTS

- "Gold standard" for possible action by state, federal fish and wildlife agencies, e.g. current AFWA position statement on lead and fish and wildlife health
- State, federal agencies generally focus on managing wildlife species at population level, not individual animal level
- Significant burden of proof to conclusively demonstrate population-level effects from lead poisoning
 - Must monitor presence of lead in adequate sample of animals
 - Must have good understanding of population dynamics in that species, including short- and long-term population trends
 - Must be able to attribute mortality within the population to various causes and sources with a reasonable degree of accuracy
- Defining what is meant by a "population-level effect" is not always straightforward...

WATERFOWL

- Lead poisoning observed as early as 1874 in waterfowl
- Many "die-offs" documented in USA prior to 1959 with up to 16,000 birds/incident; primarily mallards and pintails
- Attribution (Bellrose 1959):
 - Necropsies and x-rays of dead birds
 - Study of hunter-harvested gizzards
 - Experimental lead poisoning of captive birds



- > 25% of some populations sampled had ingested lead
- Estimation of population effects on mallards (Bellrose 1959):
 - Percentage of hunter-harvested gizzards containing a specific number of shot pellets (1-6 pellets and greater than 6)
 - Correction for hunting bias using band recovery data (since birds with acute lead poisoning are easier to find, kill)
 - Correction for gizzard contents turnover (due to 20-day retention period of pellets in gizzards vs. 120-day hunting season)
 - Total annual mortality population-wide from lead, all flyways: 3.98 %


AFWA'S LEADERSHIP ON LEAD

- As early as 1970, AFWA called for complete phase-out of toxic shot for migratory bird hunting by 1973
- Much debate 1970-1986...
- AFWA approved a position statement in March 1986 that called for a mandatory but gradual phase-in of nontoxic shot nationwide by 1991, starting with the counties or areas of greatest hunting intensity
- "A workable compromise for those who wanted nontoxic shot immediately and those who wanted it not at all" (Belanger & Kinnane 2002)
- Interior Department adopted the AFWA policy as its own in June 1986.



EFFECTS OF NON-LEAD SHOT REGULATIONS

- Significant reductions in percentages of ducks in Mississippi Flyway containing lead shot in gizzard (mallards, ring-necked ducks, scaup, canvasbacks); estimated 1.4 million ducks continent-wide spared from fatal lead poisoning (Anderson et al. 2000)
- 44% reduction in lead exposure of black ducks in TN based on direct measurement of blood lead levels; conservative estimate of 50% reduction in lead exposure in waterfowl continent-wide (Samuel and Bowers 2000)
- 52% to 90% reductions in mean bone lead concentrations in hatch-year ducklings in Canadian studies (Stevenson et al. 2005)



SCAVENGING BIRDS


- Numerous published reports of lead poisoning in scavenging birds, particularly vultures, eagles, and the California Condor
- Overall impact on population dynamics not always easily estimated, due to multiple confounding factors
- AFWA review highlights WY eagle study (Bedrosian et al. 2012):
 - Measured lead levels in bald eagles before and after implementation of voluntary hunter outreach program that provided nonlead ammunition to big game hunters
 - Moderate levels of hunter compliance (24.5 to 34% use of non-lead ammunition) for big game hunting applications
 - Immediate and significant decrease observed in blood lead levels in eagles



Source: Aberdeen American News

MOURNING DOVES

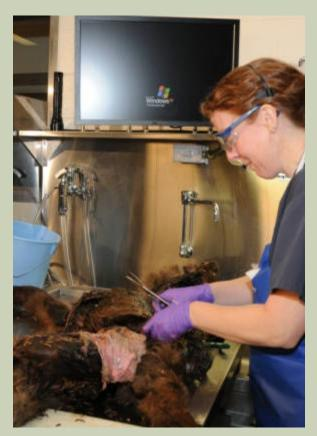
- Concern about impacts of lead poisoning on mourning doves, upland game birds
- High mortality rates observed in mourning doves ingesting lead shot; virtually all birds ingesting shot die
- 2.5% of birds observed with pellets in system in field studies in 7 states, 1998-2000
- Suggests that there may be effects on mourning dove populations from lead ingestion
- Scale of problem and geographic scope of effects not clear
- Questions ripe for consideration and further research



Source: USFWS

RESEARCH NEEDS

- Better monitoring of lead levels in wild bird populations, particularly species in groups thought to be at greatest risk for lead poisoning (waterfowl, scavenging birds, doves and upland game birds)
- More robust methods for estimating population-level effects of lead poisoning on individual wildlife species
- In states with lead restrictions and voluntary programs, opportunities to examine how/whether lead levels drop within individual wildlife species



Source: USFWS